DISCHARGE DASHBOARD

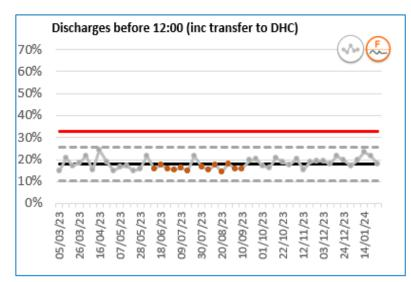
Weekly Performance to 28th January 2024

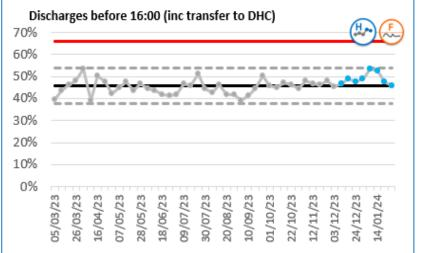


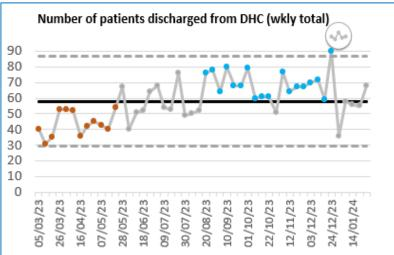






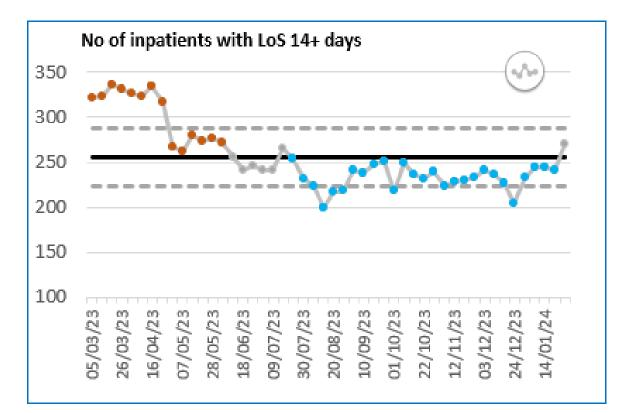


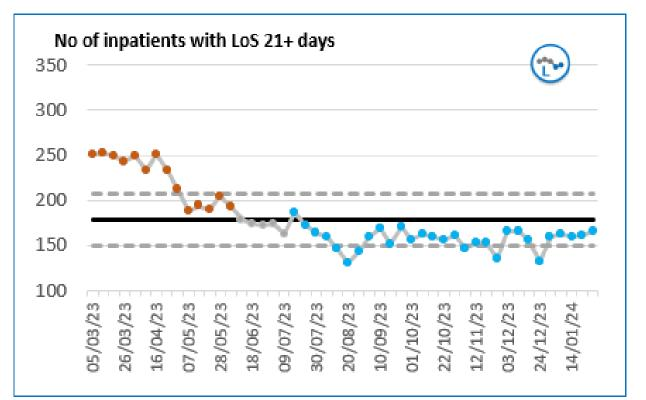


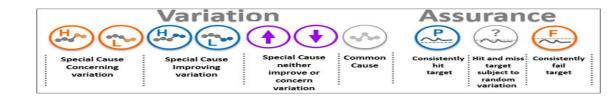




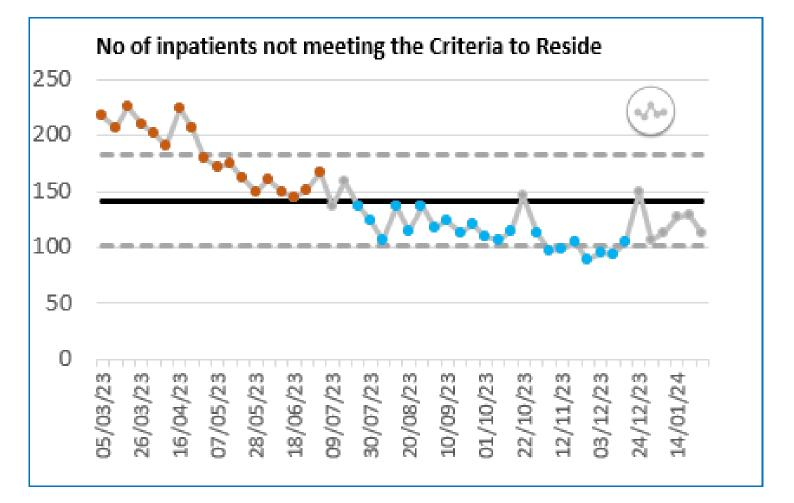
Long LoS – to 28/01/24





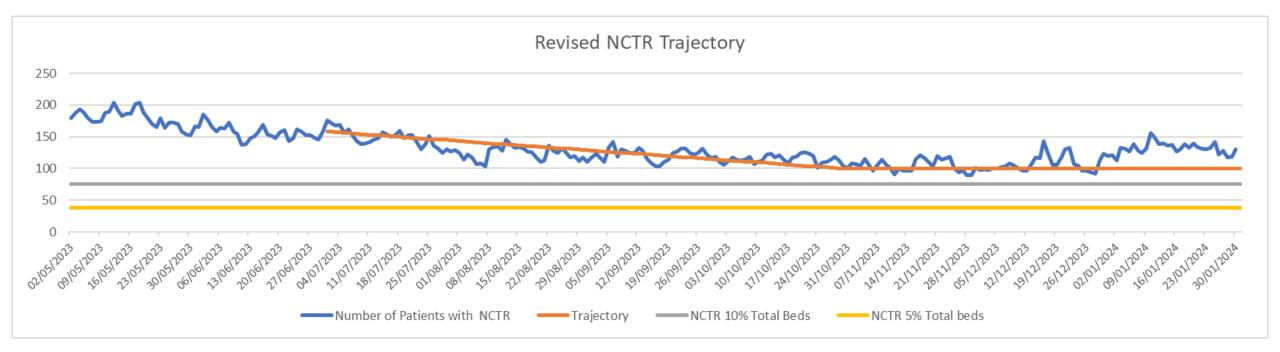


Criteria to Reside – to 28/01/24





No Criteria to Reside (NCTR) trajectory – to 30/01/24



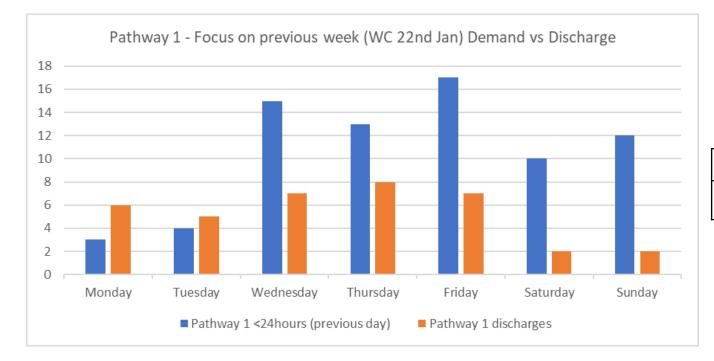
Daily Percentage of ALL Beds Occupied by Non-Criteria to Reside Patients Not Discharged

Lc	Latest Date: 28 January 2024								
	Trust	Trajectory	Current	PP Var					
1	Wirral	24%	15.0%	-9%					
2	East Cheshire	29%	15.4%	-14%					
3	Mersey and West Lancs	20%	17.5%	-3%					
4	Countess of Chester	18%	18.2%	0%					
5	Warrington & Halton	24%	21.6%	-3%					
6	LUHFT	26%	23.5%	-3%					
7	Mid Cheshire	17%	26.4%	9%					
	Total	23%	20.1%	-3%					

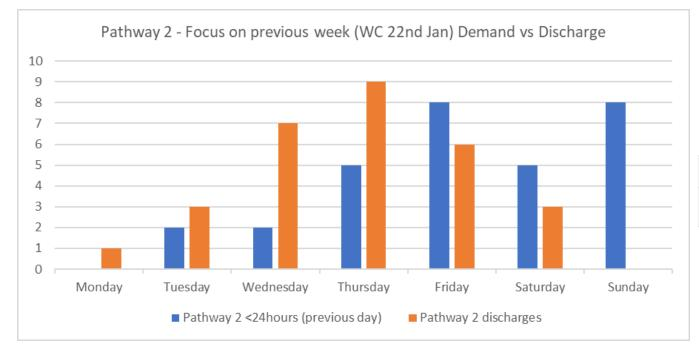
Latest	Date:	28	January	2024	

Provider	Trajectory	Current	Var			
Countess of Chester	18%	18.2%	0%			
East Cheshire	29%	15.4%	-14%			
LUHFT	26%	23.5%	-3%			
Mersey and West Lancs	20%	17.5%	-3%			
Mid Cheshire	17%	26.4%	9%			
Warrington & Halton	24%	21.6%	-3%			
Wirral	24%	15.0%	-9%			
Total	23%	20.1%	-3%			
Discharge SITREP: 28/01/2024						

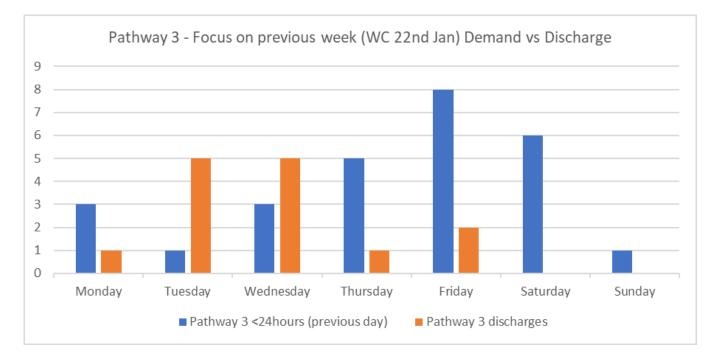
Please note: The old 10% target has been replaced by trajectories from the individual Provider Operational plans



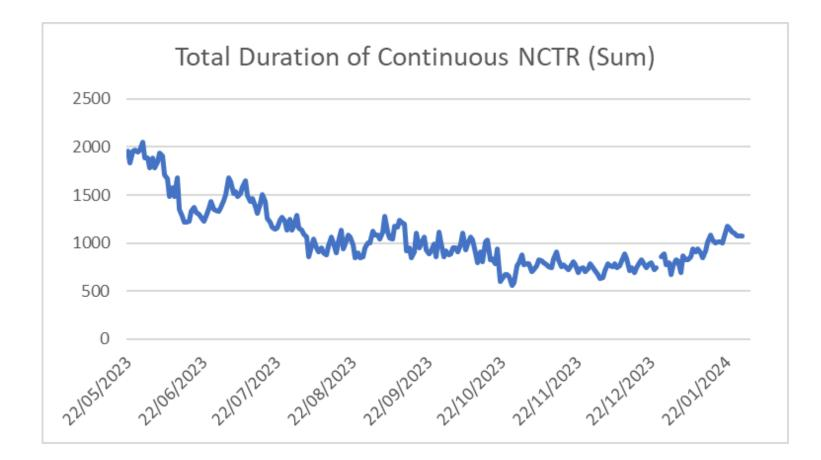
	Previous week total
Pathway 1 <24hours (previous day)	74
Pathway 1 discharges	37

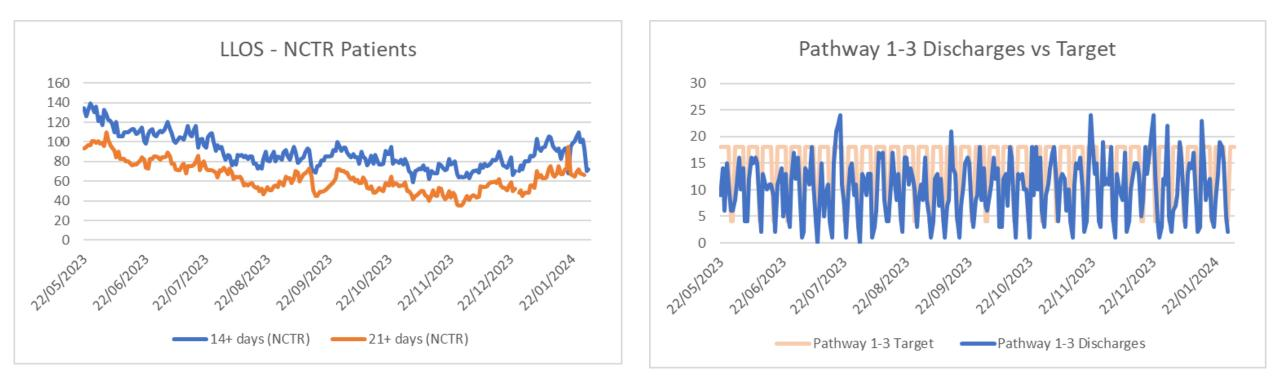


	Previous week total
Pathway 2 <24hours (previous day)	30
Pathway 2 discharges	29



	Previous week total
Pathway 3 <24hours (previous day)	27
Pathway 3 discharges	14





Figures for POC's waiting in the Acute and D2A beds: 30th January 24

Dom Care / Re-ablement

	POC Hosp	Reablement Hosp	CHC HOSP	CMHT HOSP	OOA HOSP	CHC HOSPICE	TOTAL WAITING	PICK UP PREVIOUS DAY
Less than 48 hrs	1	0	0	0	0	0		
48 hrs to 1 week	0	0	1	0	0	0	_	
1-2 weeks	0	0	0	0	0	0	2	POC 1 = POC Framework
2-3 weeks	0	0	0	0	0	0		0 = Off Framework
Over 3 weeks	0	0	0	0	0	0		
TOTAL Waiting	1	0	1	0	0	0		

Figures for people waiting a POC from HCA today are:

	HCA	Package & hours pick up previous day
Less than 48 hrs	1	
48 hrs to 1 week	0	
1-2 weeks	1	5 POC = 42 HRS
2-3 weeks	0	
Over 3 weeks	0	
TOTAL	2	

Figures for people waiting a POC from **Park House** today are:

Figures for people waiting a POC in **D2A** today are:

	PARK HOUSE	Package & hour pick up previous day		D2A POC	D2A Reablement	TOTAL WAITING	Package & hour pick up previous
Less than 48 hrs	0					1 '	day
48 hrs to 1 week 0		Less then 40 has					
1-2 weeks	0		Less than 48 hrs	U	Ζ	1 '	1
2-3 weeks	0	0 POC = 0 HRS	48 hrs to 1 week	0	0	- 4	0 POC = 0 HRS
		—	1-2 weeks	0	2	* '	0 FOC = 0 ms
Over 3 weeks	U		2-3 weeks	0	0	′	
			Over 3 weeks	0	0	1 '	1
TOTAL	0		TOTAL	0	4	1	

Total Packages circulating = 26 (including Community)

Total packages picked up previous day including above community and Mobile nights = 13 POC's -134 total hours

- 1) Social Work no. waiting allocation and average wait
- 2) HomeFirst
- 3) CICC
- 4) Out of area
- 5) Patient choice delays